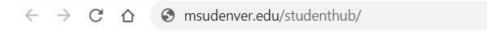
How to Connect to Online Tutoring

Online Tutoring is available to all current MSU Denver students 24/7 at no charge. Below is the step-by-step instructions on how to access online tutoring.

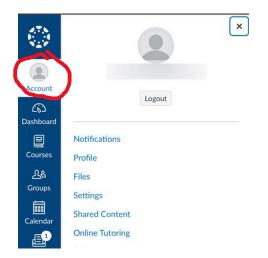
Step I: Go to Student Hub by clicking on the following link or copy and paste the url into any browser: <u>https://www.msudenver.edu/studenthub/</u>.



Step 2: Select Canvas and login using your MSU Denver sign in information.

	Web Services	
STUDENT PROFILE (SELF- SERVICE BANNER)	EMAIL (OFFICE 365)	DEGREE PROGRESS REPORT
REGISTER FOR CLASSES	PAY TUITION	CANVAS
WORKDAY	PROXY MANAGEMENT	

Step 3: Once you have logged in to Canvas, select Account which is located at the top left of the screen.

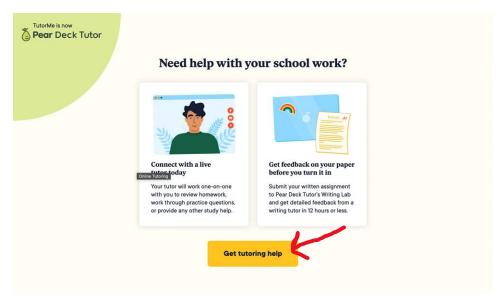


Account Logout (3) Dashboard 回 Notifications Courses Profile 28 Files Groups Settings Shared Content Calendar **Online Tutoring** P Folio Inbox QR for Mobile Login History **Global Announcements**

Step 4: In the menu click the Pear Deck Tutor (Online Tutoring) link.

Step 5: Click the yellow Get turoing help button.

G



If you need any further assistance, please contact <u>Tutoring</u> at 303-615-1919 or <u>tutoring@msudenver.edu</u>.